#### **Forward**

The basis of this program is for current Cub Scouting youth members to recruit their friends into the pack. Studies show that members will remain active in the program if they are participating with their friends. We have always had a "boys recruit boys" philosophy, but we have never given them the tools (and taught them how to use them) so they can be even better salesmen for Cub Scouts! This year we are counting on you to help them become salesmen for Cub Scouting.

The "My Best Friend Is a Scout!" campaign is designed to give Cub Scouts some recruitment tools and foster in each one the desire to recruit his two best friends to join Scouting. Current members will have more fun if their friends join them, and they will stay in Cub Scouting longer. There will be less chance of negative peer pressure when their friends are also Cub Scouts.

On the next several pages we have re-created some of the materials developed by the Blackhawk Council, which has had great success with "My Best Friend Is a Scout!" If you have any questions about this exciting, unique recruitment program, contact the Narragansett Council at 401.351.8700 or 508.402.7060.



Prepared. For Life.™



#### Dear Leader,

Thank you for participating in this Cub Scout recruiting campaign! We have designed some new materials and approaches to help your pack recruit boys into the great program that your pack offers, a program that will positively affect the lives of the boys and their families!

The basic thought of this program is to get your current Cub Scouts to help recruit their friends into the pack. Studies show that your current Cub Scouts will stay involved if they are participating with their friends. We have always had a "boys recruit boys" philosophy, but we have never given them the tools, and taught them how to use them, to be good salesmen for Cub Scouts! This year we are counting on you to help them become salesmen for Scouting.

The "My Best Friend Is a Scout!" campaign is designed to give your Cub Scouts some recruitment tools and the desire to recruit their two best friends to join Scouting with them. Your current Cub Scouts will have more fun if their friends join with them, and they will stay in Scouting longer. There will be less negative peer pressure when their friends are also Scouts.

#### The program should work as follows:

- 1. The pack receives Fall Cub Scout Roundup materials, along with the new recruiting tools for Cub Scouts.
- 2. Either the pack, or preferably the den, will have a meeting prior to the recruitment event to teach the Cub Scouts how to use the new tools. Be sure to review the "How to Use the Materials" flier.
- 3. The leader plays a very important role by making sure that the Cub Scouts fill in the blanks on the new materials that they will give to their two best friends.
- 4. The leader should encourage the current Cub Scouts to think about all the fun things they did last year. Getting the Cub Scouts to remember all these things now will refresh their memories and they should tell their two best friends about these fun activities when they give them the invitation.
- 5. At the meeting be sure that all the materials are filled out and that the Cub Scouts know what to do with the invitations and business cards. Give them the Parent Information flier to give to their parents, which explains the program and how parents can help.
- 6. On the evening before the recruitment meeting, call each family and remind the parent, or the Cub Scout, to bring the business card reminder to school for their two best friends.
- 7. Recognize any Scout that recruit a friend by giving him a "Recruiter" patch!

#### Dear Parent,

This fall we are asking your Cub Scout to help make a difference in the lives of his friends by personally inviting them to join Cub Scouts with him. Studies have shown that boys tend to gravitate towards participating in activities that their friends participate in. We believe that your son is more likely to stay in Scouting, and get the full benefits of a proven program, if his friends are in it with him!

What are those benefits again?

- Learn new things
- Develop new skills
- Develop a sense of belonging
- Enjoy a supervised environment for activities
- Learn citizenship, character, and fitness
- Develop leadership skills
- Develop self-confidence as he earns badges
- Spending "quality time" with family and leaders
- And, YES, he will have a lot of fun too!

Please help your son participate in the "My Best Friend Is a Scout!" program by reminding him to do a couple of things.

First, make sure he attends the special Den Meeting so that he can learn how to use the recruitment materials; you may even want to attend with him! The materials are fun and colorful, and your son can earn a special recruiter patch if he gets a friend to join.

Second, the day after that Den Meeting, remind him to take the two invitations to school to give to his friends. The invitation is personalized and comes directly from your Cub Scout to his friends.

Third, on the morning of the recruitment meeting (listed on the materials), be sure that he takes the business card reminders to school to remind his friends of the meeting that evening.

Another way you can help is to follow up with the parents of your son's friends and encourage them to come to the meeting. Your son will have more fun in Scouts if his friends join, and you just may make some new friends yourself!

Many thanks to you and your family for choosing Scouting for your son. The time you spend with him in Scouting is very important and will help him to grow into the best adult he can be!



### **Preparation**

Each Scout should be given an envelope from his leader, which will include a postcard sized "boy card," two postcard sized invitations, and two business cards. Each Den Leader should have a special den meeting to instruct the Cub Scouts on how to use these new recruiting tools.

- 1. Commitment Card—Each Scout will fill his name in on the front side of the card and promise to "Do His Best!" to invite his two best friends to join Scouts with him, because Cub Scouts is more fun when you join with your friends. On the reverse side of the card the leader helps him to write in the names of his two best friends that he will invite. His friends can be from school, his neighborhood, or maybe even a relative. On the bottom portion on the back of the card the leader helps the Scouts fill in the date, time, and location of the next meeting where the new boys can sign up for Cub Scouts. Leaders may want to fill this information out on the cards ahead of time for their Cub Scouts, especially for the younger Cub Scouts. Cub Scouts should hang on to this card as a reminder that they promised to "Do Their Best!" This card can also be used as a bookmark to be kept in their handbooks.
- 2. Invitations—Each Scout will receive two invitations to give to his friends, which lists the date, time and location of the next meeting where the friends can sign up for Cub Scouts. The leader needs to help the Cub Scout fill in his name at the top of the card (so the parents of the friends will know that their son is being invited by a friend), or do it for him ahead of time. The date, time and location of the next meeting also need to be filled out by the Cub Scout or a leader. The Cub Scouts should be instructed to give the two invitations to the best friends that they listed on the front of the card tomorrow at school, or the next time they see them.
- 3. Business Cards—Each Scout will receive two business card "reminders" to give to their friends on the day of the meeting. Again, the leader needs to be sure that the date, time and location, along with the Cub Scout's name, are filled out, by either helping them to do it at a meeting, or by doing it for them ahead of time. Be sure that the Cub Scouts are reminded on the day before the meeting to remember to give the business cards to their two best friends on the day of the meeting.

Prepared. For Life.™







# My Best Friend is a Cub Scout! Cub Scout Recruitment Plan

### **Den Meeting Outline**

- 1. While the Cub Scouts Gather—select a game from the Group Meeting Sparklers or How-To books. Try to catch parents and have them stay for this special meeting.
- 2. Opening—Pledge of Allegiance and Cub Scout Promise. Talk about the importance of the Cub Scout Promise.
- 3. Recite the Cub Scout Motto—Do Your Best! Ask the Cub Scouts what "Doing Your Best" means to them.
- 4. Introduce the new "My Best Friend Is a Scout!" theme. Tell them that they are going to play an important role in getting their friends to sign up for Scouting with them this year. Ask them if they would like to be in Scouting with their best friends.
- 5. Give each Cub Scout an envelope with the new materials. Read the "boy card" with them, and ask them if they will "Do Their Best." Have them write their names on that card. On the other side of the card help them to write in the names of their two best friends that they want to be in Scouts with. Be sure that they write down the two names. Ask each of them to say out loud who they will invite. If two or more want to ask the same person, encourage them to choose a different person. Be sure to have them write in the date, time and location on the card (or have it done ahead of time).

- 6. Take out the invitations and have them fill in their names on the card, followed by the date, time and location of the meeting where their friends can sign up. Instruct them to give their two friends an invitation tomorrow at school, or the next time they see them.
- 7. Fill in the same information on the business cards and tell them to give these cards to their friends on the day of the sign-up meeting.
- 8. Ask each Cub Scout to say out loud the two most fun things they did in Scouting last year. Some things that should come out: day camp, earning awards, pinewood derby races, den trips, projects etc. It is important that they tell their friends all about these fun things!
- 9. Tell them that they will have even more fun than last year because they got their friends to join!

End the meeting by re-reading the boy card where they promise to "Do Their Best!"




Prepared. For Life.™



#### **Commitment Card**

Commitment Card—Each Scout will fill his name in on the front side of the card and promise to "Do His Best!" to invite his two best friends to join Scouts with him, because Cub Scouts is more fun when you join with your friends. On the reverse side of the card the leader helps him to write in the names of his two best friends that he will invite. His friends can be from school, his neighborhood, or maybe even a relative. On the bottom portion on the back of the card the leader helps the Scouts fill in the date, time, and location of the next meeting where the new boys can sign up for Cub Scouts. Leaders may want to fill this information out on the cards ahead of time for their Cub Scouts, especially for the younger Cub Scouts. Cub Scouts should hang on to this card as a reminder that they promised to "Do Their Best!" This card can also be used as a bookmark to be kept in their handbooks.

Photocopy the printer-friendly page provided and fold into quarters to distribute.



	before!
t the meeting on the day	remind them abou
you! Do Your Best to	
member to come to	_
your two friends a card	_
1 .3 .	
ting place)	.əəw)
•	ta.
(əmi <del>t</del> )	(yeb)
ato'clock	
our next meeting on:	ot mədt ətivni lliw l
	T# bn9ir1
that I will ask to be a	Scout with me are:

My Best Friend Is a Cub Scout!

## 



#### Invitation

Invitations—Each Scout will receive two invitations to give to his friends, which lists the date, time and location of the next meeting where the friends can sign up for Cub Scouts. The leader needs to help the Cub Scout fill in his name at the top of the card (so the parents of the friends will know that their son is being invited by a friend), or do it for him ahead of time. The date, time and location of the next meeting also need to be filled out by the Cub Scout or a leader. The Cub Scouts should be instructed to give the two invitations to the best friends that they listed on the front of the card tomorrow at school, or the next time they see them.

Make two-sided 8.5" x 11" photocopy of the printer-friendly pages provided and trim into quarters.



Dear Prospective Cub Scout Parent,

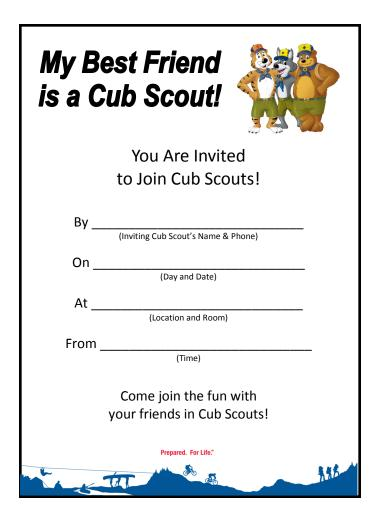
The boy on the front of this invitation is a friend of your son, and a Cub Scout, and has personally invited your son to join Cub Scouts with him. In Cub Scouts your son will have lots of fun, learn new things and make new friends. But Cub Scouts is much more than that. Everything he will

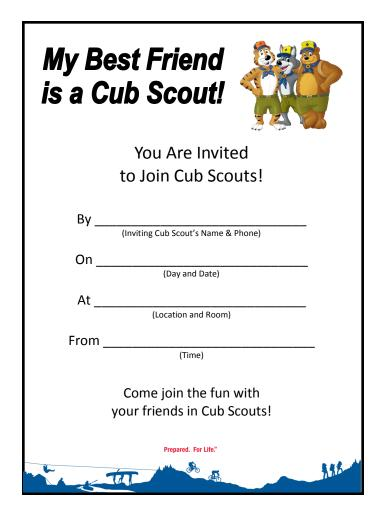
do in Cub Scouts—ceremonies, earn awards, sports, games and crafts, will be done with a specific purpose in mind. The reasons parents want their son to get into Cub Scouts probably aren't the same as why he will want to join. Take a look at the 12 Core Values Cub Scouting strives to teach:

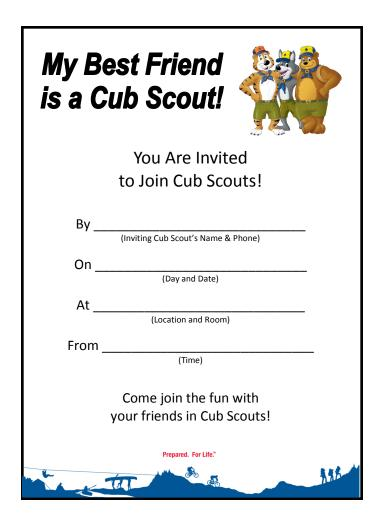
Citizenship Honesty
Compassion Perseverance
Cooperation Positive Attitude
Courage Resourcefulness
Faith Respect
Health and Fitness Responsibility

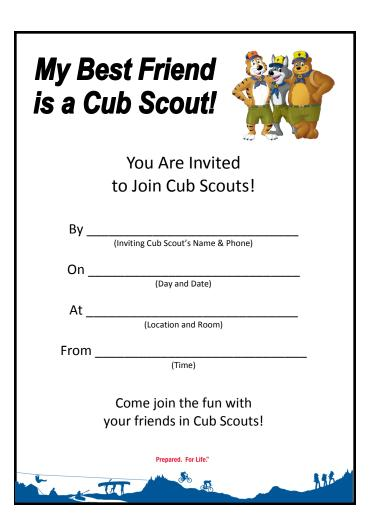
Please come find out about all the fun! You and your son are invited to learn more about Cub Scouts at the date, time and location listed on the front side of this card. If you like what you learn, you can join that night.

(invitation front) (invitation back)









Dear Prospective Cub Scout Parent,

The boy on the front of this invitation is a friend of your son, and a Cub Scout, and has personally invited your son to join Cub Scouts with him. In Cub Scouts your son will have lots of fun, learn new things and make new friends. But Cub Scouts is much more than that. Everything he will

do in Cub Scouts—ceremonies, earn awards, sports, games and crafts, will be done with a specific purpose in mind. The reasons parents want their son to get into Cub Scouts probably aren't the same as why he will want to join. Take a look at the 12 Core Values Cub Scouting strives to teach:

Citizenship Honesty
Compassion Perseverance
Cooperation Positive Attitude
Courage Resourcefulness

Faith Respect
Health and Fitness Responsibility

Please come find out about all the fun! You and your son are invited to learn more about Cub Scouts at the date, time and location listed on the front side of this card. If you like what you learn, you can join that night.

Dear Prospective Cub Scout Parent,

The boy on the front of this invitation is a friend of your son, and a Cub Scout, and has personally invited your son to join Cub Scouts with him. In Cub Scouts your son will have lots of fun, learn new things and make new friends. But Cub Scouts is much more than that. Everything he will

do in Cub Scouts—ceremonies, earn awards, sports, games and crafts, will be done with a specific purpose in mind. The reasons parents want their son to get into Cub Scouts probably aren't the same as why he will want to join. Take a look at the 12 Core Values Cub Scouting strives to teach:

Citizenship Honesty
Compassion Perseverance
Cooperation Positive Attitude
Courage Resourcefulness
Faith Respect

Faith Respect Health and Fitness Responsibility

Please come find out about all the fun! You and your son are invited to learn more about Cub Scouts at the date, time and location listed on the front side of this card. If you like what you learn, you can join that night.

Dear Prospective Cub Scout Parent,

The boy on the front of this invitation is a friend of your son, and a Cub Scout, and has personally invited your son to join Cub Scouts with him. In Cub Scouts your son will have lots of fun, learn new things and make new friends. But Cub Scouts is much more than that. Everything he will

do in Cub Scouts—ceremonies, earn awards, sports, games and crafts, will be done with a specific purpose in mind. The reasons parents want their son to get into Cub Scouts probably aren't the same as why he will want to join. Take a look at the 12 Core Values Cub Scouting strives to teach:

Citizenship Honesty
Compassion Perseverance
Cooperation Positive Attitude
Courage Resourcefulness
Faith Respect

Faith Respect Health and Fitness Responsibility

Please come find out about all the fun! You and your son are invited to learn more about Cub Scouts at the date, time and location listed on the front side of this card. If you like what you learn, you can join that night.

Dear Prospective Cub Scout Parent,

The boy on the front of this invitation is a friend of your son, and a Cub Scout, and has personally invited your son to join Cub Scouts with him. In Cub Scouts your son will have lots of fun, learn new things and make new friends. But Cub Scouts is much more than that. Everything he will

do in Cub Scouts—ceremonies, earn awards, sports, games and crafts, will be done with a specific purpose in mind. The reasons parents want their son to get into Cub Scouts probably aren't the same as why he will want to join. Take a look at the 12 Core Values Cub Scouting strives to teach:

Citizenship Honesty
Compassion Perseverance
Cooperation Positive Attitude
Courage Resourcefulness
Faith Respect

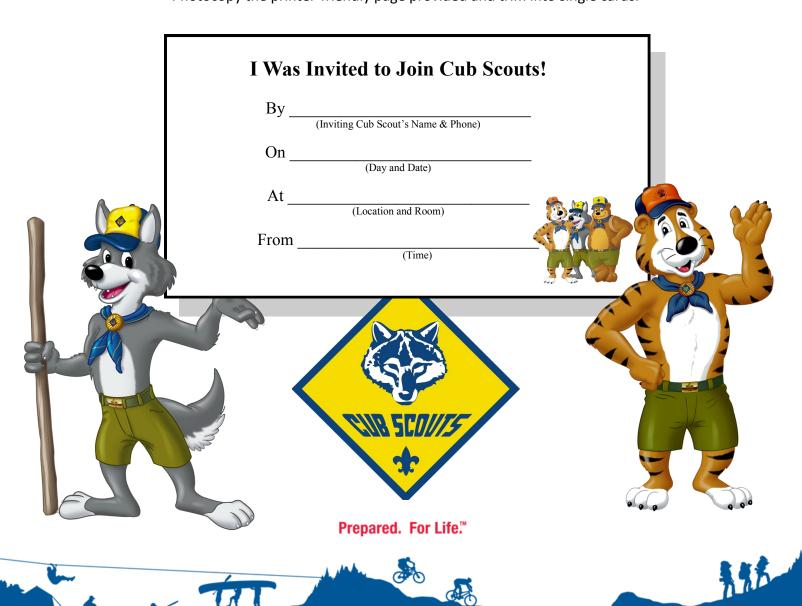
Health and Fitness Responsibility

Please come find out about all the fun! You and your son are invited to learn more about Cub Scouts at the date, time and location listed on the front side of this card. If you like what you learn, you can join that night.

## **Reminder Business Cards**

Business Cards—Each Scout will receive two business card "reminders" to give to their friends on the day of the meeting. Again, the leader needs to be sure that the date, time and location, along with the Cub Scout's name, are filled out, by either helping them to do it at a meeting, or by doing it for them ahead of time. Be sure that the Cub Scouts are reminded on the day before the meeting to remember to give the business cards to their two best friends on the day of the meeting.

Photocopy the printer-friendly page provided and trim into single cards.



## 

